1	Human adjust their grip forces when passing an object based on
2	the observed speed of the partner's reaching out movement
3	
4	
5	
6	
7	
8	
9	Marco Controzzi ¹ *, Harmeet Singh ^{1¶} , Francesca Cini ^{1¶} , Torquato Cecchini ¹ , Alan Wing ² , and Christian Cipriani ¹
10	
11	
12	
10	¹ The BioRobotics Institute, Scuola Superiore Sant'Anna, Pisa, Italy
13	The Blokobotics Institute, scuola Superiore Sant Anna, Pisa, Italy
14	² School of Psychology, University of Birmingham, Birmingham, UK
15	
16	* Corresponding author
17	E-mail: marco.controzzi@santannapisa.it (MC)
18	
19	
20	[¶] These authors equally contributed at this work
20	These dutions equally contributed at this work
21	

1 ABSTRACT

2 The way an object is released by the passer to a partner is fundamental for the success of the handover and for the 3 experienced fluency and quality of the interaction. Nonetheless, although its apparent simplicity, object handover 4 involves a complex combination of predictive and reactive control mechanisms that were not fully investigated so far. 5 Here, we show that passers use visual-feedback based anticipatory control to trigger the beginning of the release, to 6 launch the appropriate motor program, and adapt such predictions to different speeds of the receiver's reaching out 7 movements. In particular the passer starts releasing the object in synchrony with the collision with the receiver, 8 regardless of the receiver's speed, but the passer's speed of grip force release is correlated with receiver speed. When 9 visual feedback is removed, the beginning of the passer's release is delayed proportionally with the receiver's reaching 10 out speed; however, the correlation between the passer's peak rate of change of grip force is maintained. In a second 11 study with eleven participants receiving an object from a robotic hand programmed to release following stereotypical 12 biomimetic profiles, we found that handovers are experienced as more fluent when they exhibit more reactive release 13 behaviours, shorter release durations, and shorter handover durations. The outcomes from the two studies contribute 14 understanding of the roles of sensory input in the strategy that empower humans to perform smooth and safe 15 handovers, and they suggest methods for programming controllers that would enable artificial hands to hand over 16 objects with humans in an easy, natural and efficient way.

17

18 **1. INTRODUCTION**

19 Object handover between a passer and a receiver is probably one of the most basic collaborative motor tasks between 20 humans. Handover is fundamental for a wide range of functional and social activities in which individuals help each 21 other, sharing the same goal and a common plan of execution. Handover may be divided in three phases (Cutkosky and 22 Hyde 1993; MacKenzie and Iberall 1994; Mason and MacKenzie 2005). First, the passer and the receiver coordinate their 23 movements, through non-verbal communication, in order to reach the exchange site, at a given time. The end of this 24 phase is marked by a mild collision between the partners when the receiver makes in contact with the object. Second, 25 while the receiver increases grip force (GF) on the object the passer decreases it. During this time, both partners 26 coordinate the modulation of GF to counteract gravitational and inertial load forces in order to prevent the object from 27 slipping. Third, once the receiver stably holds the object, the handover action is completed and the passer removes his 28 or her hand from the exchange site

29 While simple prehensile movements such as reaching to grasp have been widely explored during both individual or joint 30 actions (Castiello 2005; Georgiou et al. 2007; Becchio et al. 2008a, b), to date few investigators have studied the way 31 GFs are modulated by two partners to handover an object. Unlike reaching to grasp, where feedforward and feedback 32 mechanisms reside within a single control system (Jeannerod and Arbib 2003), handover involves multiple, disconnected 33 control systems (Mason and MacKenzie 2005). Thus, an important theoretical question is how the disconnected neural 34 controllers are coordinated to produce fluent handover? A second important question is what are the relative 35 contributions of feedforward versus feedback mechanisms in the control of handover? Continuous closed-loop control 36 of dynamic motor behaviours is severely limited by neural delays and therefore impractical at frequencies above 1Hz 37 (Hogan et al. 1987). Hence, continuous modulation of GF based only on incoming tactile/haptic information (i.e. a purely 38 feedback mechanism) cannot explain the coordination of rapid and stereotypical movements, such as those in 39 handover. Predictive mechanisms combined with a neural system that mimics the motor control and the behaviour of 40 objects in the external environment (internal models) (Kawato and Wolpert 1998), must also be involved. Nevertheless, 41 some feedback control is likely to be necessary given the actions of one partner cannot be fully predicted by the other 42 (Mason and MacKenzie 2005).

One of the motor control policies described in the literature, posits that motor programs of tasks, such as object
 manipulation, are organized in phases delimited by means of multi-modally encoded discrete sensory events, e.g.,
 resulting from object contact, lift-off, etc. (Johansson and Edin 1993; Randall Flanagan et al. 2006; Johansson and

Flanagan 2009; Fang et al. 2015). The nervous system predicts such events to launch in advance the appropriate motor commands, and monitors progress to initiate, if necessary, corrective actions that are suitable for the task and the current phase. Normally the task evolves in an open-loop fashion where the successful completion of each phase is signified by specific combinations of temporally correlated sensory signals. The prediction of the sensory events is used by the brain to proceed to the next phase without delays. This control policy may apply also for the handover, the predicted collision between the receiver and the object, held by the passer, being one of the key sensory events of the task.

Mason and MacKenzie (Mason and MacKenzie 2005) suggested that passers use visual-feedback based anticipatory 8 9 control to precisely trigger the handover and provided preliminary evidence that the receiver's reach towards the passer 10 is used by the passer to update prediction. Quesque et al. (Quesque et al. 2016) showed that when two subjects 11 manipulate an object in turn, the kinematics of the reaching to grasp movement of one partner may affect the motion 12 of the arm of the other partner in the subsequent phase of the task. Furthermore, behaviour that adapts to speed has 13 been demonstrated in other manipulative tasks such as collision (Turrell et al. 1999) and catching (Savelsbergh et al. 14 1992) tasks, however, to date it has not been formally assessed in handover actions. In particular it is unclear whether 15 the passer uses information about the dynamics of the receiver's reaching movement to anticipate and launch the 16 appropriate release motor program. To address this general issue, we ask: (i) does a rapidly approaching receiver trigger 17 faster handovers by the passer? (ii) is a faster handover characterized by an earlier beginning of GF release or by a more 18 rapid reduction in GF by the passer?

19 Previous works (Avenanti et al. 2013; Sciutti and Sandini 2017) provided evidences that action observation as well as 20 the knowledge of the task and context in which the action takes place support the understanding and the anticipation 21 of the other's movement, thus enabling the actual collaboration between agents. Therefore, prediction of the receiver's 22 behaviour by the passer is likely to depend on the visually-derived perception of the other's action (how the passer 23 expects the receiver will behave, within the current context) (Rizzolatti and Craighero 2004) or memory of the outcome 24 of previous handover actions. Studies of lifting and repositioning tasks show that, when visual input is obstructed, 25 humans switch from a predictive to a purely feedback control, exhibiting immature GF profiles (Kawai et al. 2001). In 26 such cases the GF to lift the object is primarily based on the somatosensory information acquired from the initial contact 27 with the object (Johansson and Westling 1984), whereas coarse online adjustments are triggered in reaction to 28 perceived perturbations of the load force (Cole and Abbs 1988). Similar mechanisms might explain the behaviour of a 29 passer, during the handover, if he/she cannot see the partner's movements. Moreover, as observed in the blindfolded 30 pick and lift, the magnitude of the collision with the receiver might be expected to affect modulation of the passer's GF.

In the first of the two experiments (Exp. 1) we sought to address for the first time these issues by investigating how changes in dynamics of the receiver's reaching movement would affect GF release by the passer, who kept his or her hand in fixed position during handover. We further explored the role of visual feedback for the passer by including normal and absent vision conditions. Our setup measured the grasp forces involved during the handover and the receiver's acceleration profiles. We expected that passers would integrate visual input about the receiver's dynamics into their sensorimotor control to predict the onset of the handover and to modulate their release dynamics accordingly.

37 In a second experiment (Exp. 2), we aimed to investigate the effects of such release dynamics on the fluency of the 38 handover experienced by the receiver. Several studies involving robotic agents investigated humans' preferences and 39 how their perception of fluency can be influenced during the handover task. The majority of these studies focused on 40 the effects of the trajectory (Basili et al. 2009; Prada et al. 2013), and of the velocity profile (Huber et al. 2008a, b) of 41 the reaching movement; on the effects of the position of both the passer's (Cakmak et al. 2011; Strabala et al. 2013; 42 Huber et al. 2013; Parastegari et al. 2017) and the receiver's arm (Pan et al. 2018a, b) used to handover the object; on 43 the effects of other subtle non-verbal clues used to initiate an handover (Strabala et al. 2012; Moon et al. 2014). Only 44 few studies focused on the modulation of the GF during the object release. Parastegari et al. implemented a fail-safe 45 release controller able to detect slippage events (Parastegari et al. 2016) and assessed the effects of the minimum 46 pulling force required to collect the object from the robot on the perceived smoothness of the handover (Parastegari et 47 al. 2018). Chan et al. (Chan et al. 2013), using a feedback-based release controller, showed that handovers that are 48 completed as soon as the receiver counterbalances the object weight are not perceived safe or coordinated by humans.

- 1 However, neither of the previous studies investigated the effects of the release reactivity and of the handover duration
- 2 on the fluency and quality of the handover perceived by the receiver.
- 3 To address this open issue, in Exp. 2, the passer was replaced by a robotic hand programmed to release the object
- 4 following a stereotypical biomimetic GF trajectory (Endo et al. 2012). In this way it was possible to manipulate the onset
- and the duration of the object release, thus simulating different behaviours of the passer. Because of the tight temporal 5 6 coordination between the passer and the receiver in a smooth handover (Mason and MacKenzie 2005), we expected
- 7 that the participants would perceive handovers that are shorter or longer than average as unnatural.

8 Our results from Exp. 1 show that with visual input, passers clearly predict the nature and timing of the exchange 9 adapting their onset and rate of grip force release to the contrasting receiver dynamics in the different conditions. When 10 blindfolded the release is correlated with haptic input arising from the collision. In Exp. 2 handovers were deemed more 11 fluent with more reactive release behaviours, shorter release durations, and shorter handover durations. Interestingly 12 the handover was rarely experienced as too fast. These outcomes are interesting for neuroscientists and roboticists. 13 They contribute understanding of the roles of sensory input in the strategy that empowers humans to perform smooth 14 and safe handovers, and they may suggest ways to program robots working and interacting with humans.

2. Materials and Methods 15

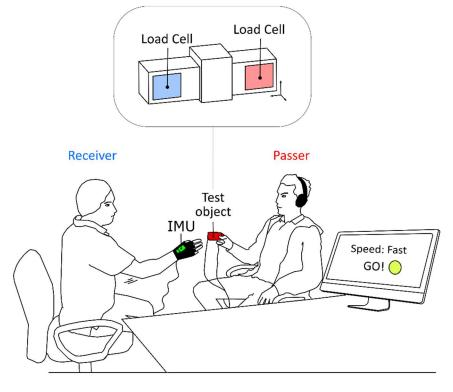
2.1 Participants 16

17 Fourteen healthy participants (5 females, all right-handed) aged 26±11 years old (mean ± standard deviation) took part 18 in the first experiment. Eleven different participants (all male; all right-handed; age 29±4 years old) took part in the 19 second experiment. None of them reported any history of somatosensory or motor impairments and all claimed to have

20

normal or corrected vision. Informed consent in accordance with the Declaration of Helsinki was obtained from each 21 participant before conducting the experiments. This study was approved by the local ethical committee of the Scuola

22 Superiore Sant'Anna, Pisa, Italy. The methods were carried out in accordance with the approved guidelines.



24 Figure 1. Experimental setup and test object. Subjects were seated opposite one another on two chairs. The passer was 25 stationary while the receiver moved his upper limb toward the exchange site. A screen informed the receiver about the handover 26 timing setup and it could not be seen by the passer. An IMU was fastened to the receiver's moving hand. The detailed view 27 shows the test-object instrumented with two load cells.

2 2.2 Experiment 1

3 2.2.1 Experimental set-up

4 The experimental setup consisted of a test-object instrumented to measure grasp and interaction forces and 5 acceleration, a 3-axis inertial measurement unit IMU that measured the acceleration and orientation of the receiver's 6 hand, and a PC (Figure 1).

7 The test-object was a 3D printed symmetric plastic structure (dimensions 85x50x25 mm; weight 160 g) equipped with 8 two 6-axis force/torque (FT) sensors (model Nano17, ATI Inc., USA), similar to the object used in (Endo et al. 2012). The 9 FT sensors recorded the passer's and receiver's grip force, GF, defined as the force perpendicular to the grasp surfaces, 10 developed by the thumb opposing the index and middle finger, and the interaction force, FI, defined as the resultant force obtained by combining the horizontal force and the vertical force, of the passer and the receiver (Figure 2). The 11 12 IMU (model 3-Space Sensor, YEI Technology, USA) tracked the receiver's hand motion. The PC ran a custom application 13 that acquired the data (1 kHz, NI-USB 6211, National Instruments, USA), stored it for off-line analysis, and guided the 14 experimental protocol, in particular, by providing visual cues to the receiver (i.e. the experimenter) on the timing of the 15 test trial.

16 2.2.2 Experimental protocol

17 In this test the participants played the role of the passer in human to human handovers. The passer was seated 18 comfortably on a chair wearing noise-blocking headphones and instructed to repeatedly "pass" the test-object to the 19 receiver, sitting in front of him/her at a distance of ~100 cm (Figure 1). The exchange site was at a distance of ~40 cm 20 from the passer. In order to "pass" the object, the subject was instructed to maintain, for a maximum time of 5 seconds, 21 a stationary arm posture (which was the same throughout the experiment), allowing the experimenter (the receiver) to 22 reach towards it and take the object from his/her (the passer's) grasp. Between the trials the passer was asked to keep 23 the arm on the arm rest of the chair, in order to avoid any side effects of fatigue. Both the passer and the receiver were 24 also instructed to use only their thumb, index and middle fingers to grasp the object (tridigital grasp) throughout the 25 experiment. The receiver, which was the same person throughout the tests (author H.S., male, age 28), was trained to 26 reach for the exchange site at three fixed speeds (slow, medium, and fast) and did so based on the instructions displayed 27 on the PC screen. Notably, the passer was not informed in advance about the handover speed. Once the speed indication 28 was displayed (at t*) to the receiver, after a random time between 1000 and 3000 milliseconds (uniformly distributed), 29 the receiver was prompted to begin the reaching out movement (a "go" signal). In the meanwhile, at t*, an acoustic 30 signal was played in the passer's headphones to alert him/her that within the next 5 seconds the receiver would start 31 the handover. This procedure reduced the opportunity for the passer to anticipate the onset of the receiver's reaching 32 movement. For the same reason (i.e., to reduce predictability) the reaching speed of the receiver was randomly selected 33 before each trial began. The acceleration recorded by the IMU was used to validate the trial. Trials having an acceleration 34 modulus in the ranges 0-0.2 G, 0.2-0.5 G and 0.5-0.7 G were considered acceptable for the slow, medium and fast 35 movements, respectively. Trials outside these ranges were automatically deleted and repeated later. The duration of 36 the receiver's reaching movement fell within a range of about 0.6 to 2 seconds (based on the acceleration level).

The protocol included two conditions. In one condition the passer viewed the scene normally, and thus could use visual and tactile feedback to plan and execute the motor task (condition VT). In the other condition the passer was blindfolded, and as such could not see the receiver's reaching movement and had to rely on tactile feedback only (condition T). Each condition included 30 trials, 10 at each speed. To prevent biases in the outcomes due to learning effects, half of the passers started the experiment under condition T, while the other half started under condition VT. In all cases a 5- to 10-min break was taken between the conditions.

43 2.2.3 Data Analysis

44 Data Analysis

45 All data were digitized and stored for off-line analysis. For each trial we identified the following relevant events of the

46 handover: the receiver's movement onset (t_{reaching}), the beginning of the handover (t_{start}), the passer's release onset

1 (trelease), and the end of the handover (tend). treaching was identified using a threshold of 0.1 G on the acceleration of the 2 receiver's hand movement (Figure 2). tstart, defined as the instant at which the receiver made contact with the object, 3 was identified by finding the peak rate of the receiver GF and moving backward in the trial to the first instant where it 4 dropped below 0.08 N/s, (Figure 2). Similarly, trelease, defined as the instant at which the passer began decreasing the 5 GF, was determined going backward from the peak rate of the GF to the first frame when the passer's force rate 6 exceeded -1N/s (Figure 2). Notably, t_{release}, described the passer's reactivity (or reaction time). The procedure for 7 identifying tstart and trelease was the one suggested by Mason and MacKenzie (Mason and MacKenzie 2005), and 8 prevented noise spikes in the signals from affecting segmentation of the data. Finally, the end of the handover, tend, 9 defined as the instant when the passer broke contact with the object, was identified as the first instant when the 10 passer's GF fell below 5% of its maximum value (Figure 2). The time series were synchronized on t_{start}, i.e., when the

- 11 receiver made contact with the object.
- 12 Once segmented, we also identified the following kinetic features specific to each phase of the handover: the peak
- 13 absolute acceleration of the receiver during the reaching out movement (A), the absolute value of the peak rate of the
- passer's GF during the handover (dGF_{max}), and the peak rate of the interaction force (dFI_{max}) before dGF_{max}. Specifically
- dGF_{max} quantified the passer's maximum releasing GF rate, whereas dFI_{max} the magnitude of the collision. For each
- subject, three Pearson's correlation coefficients (r₀, r₁, r₂) were computed. r₀ was calculated between A and dFI_{max}, for
- both T and VT conditions, in order to verify the existence of a relationship between the receiver's reaching out speed
- and the magnitude of the haptic input. r_1 was calculated between A and dGF_{max} under VT, while r_2 was evaluated
- between dFl_{max} and dGF_{max} under T, in order to assess the influence of the sensory input (seen and/or perceived) on the
- 20 modulation of the passer's GF. The average of the correlation coefficients across participants was calculated performing
- a Fisher transformation of r values of each subject and back-transforming the average of the resulting z scores.

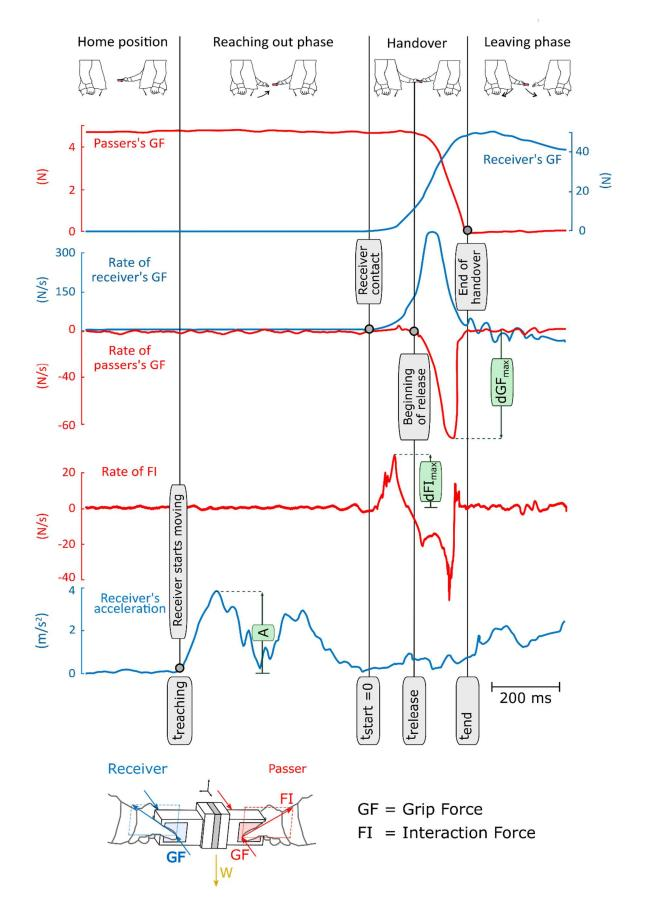


Figure 2. On the top is shown an example of the signals and the metric analysed in this experiment. On the bottom the force diagram of the handover is displayed.

1 Statistical Analysis

This study was characterized by two within-subjects factors, namely sensory input condition (VT and T) and receiver
 reaching speed (slow, medium, and fast). Hence a two way repeated measures ANOVA was used to assess the effects

- 4 of the experimental conditions on the passer's reactivity (t_{release}), on the duration of the handover (t_{end}) and on its kinetics
- 5 (dGF_{max}). The ANOVAs were followed by Bonferroni corrected post-hoc tests. In particular, when both the sensory input
- 6 and the reaching out speed proved statistically significant a total of nine comparisons were performed; between VT and
- 7 T for each of the reaching out speeds (three comparisons) and among *slow, medium,* and *fast* for each sensory input
- 8 condition (six comparisons).

9 In all cases a p-value <0.05 was considered statistically significant. The nomenclature of the metrics used in this 10 experiment is summarized in Table 1.

11

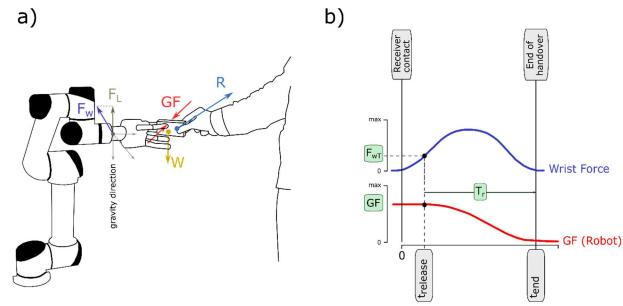
12

Table 1. Descriptive nomenclature

Symbol	DESCRIPTION
А	The peak acceleration of the receiver
dFI _{max}	The peak rate of the passer interaction force
dGF _{max}	The peak rate of the passer grasp force
t _{release}	The time difference between the receiver's object contact and the time when the passer began releasing
t _{end}	The completion time of the transfer
r ₀	Average Pearson's correlation coefficient between dFI _{max} and A
r ₁	Average Pearson's correlation coefficient between dGF _{max} and A
r ₂	Average Pearson's correlation coefficient between dGF_{max} and dFI_{max}

13





15

16

Figure 3. Experimental setup. a) The robotic hand was placed in front of the receiver at a fixed height and oriented in order to present the test-object in a comfortable way. Force diagram of the handover. Fw is the sum of the weight of the object, W, with the interaction force of the receiver, R. The test-object is the same as used in Experiment 1. b) Representative grip force release profile of the automatic controller used in this experiment. Release conditions differ in the threshold on the wrist force F_{wT} used to trigger the beginning of the handover that determines the time T_t or in the time release T_r.

1 2.3.1 Experimental set-up

2 The experimental set-up consisted of an anthropomorphic robotic hand, a 3-axis force sensor, a host PC equipped with 3 a data acquisition board and a test-object instrumented with sensors. The robotic hand was a left-handed version of the 4 IH2 Azzurra robot hand (Prensilia Srl, Italy). Movements were limited to only flexion-extension of the thumb, index 5 finger and middle fingers to allow stable pinch grasps between the three digits. The robotic hand included force sensors 6 and encoders able to measure the GF and the grip aperture, respectively. The hand could implement force/position 7 control by receiving commands from the host PC over a serial bus. The hand was fixed to a (unmoving) anthropomorphic 8 robot arm by means of a 3-axis force sensor (SOGEMI Srl, Italy), able to measure the forces exchanged between the 9 hand and a human partner at the wrist level. The hand was placed 100 cm from the ground, in a way it could offer an 10 object to a human partner (Figure 3).

The data from the sensors were recorded (rate 1 kHz) by means of the data acquisition board (NI-USB 6211, National Instruments) and used by a custom PC application to control the release of the robotic hand during handover trials. The test-object was the same used in Experiment 1.

14 The robotic hand was programmed to automatically release the object following a stereotypical grip force trajectory.

15 The release was triggered when the modulus of the force measured by the wrist sensor (F_w) exceeded a certain threshold

16 (F_{wT}). At this time (t_{release}) the robotic hand began decreasing the GF following a third-order polynomial trajectory (Figure

17 3), akin to that observed in human-to-human handovers (Endo et al. 2012) (also confirmed by Experiment 1):

$$18 GF = a_0 + a_1 t^2 + a_2 t^3$$

$$\begin{aligned} a_0 &= & GF_0, \\ a_1 &= & -\frac{3GF_0}{T_r^2}, \\ a_2 &= & \frac{2GF_0}{T_r^3}, \end{aligned}$$

with T_r, the release duration i.e., the time required to decrease the GF to zero (occurring at $t_{end} = t_{release} + T_r$, defined as the duration of the handover). As both F_{wT} and T_r were fully programmable the robotic hand could implement different release behaviours by modulating two independent features: reactivity and speed. Indeed by changing F_{wT} it was possible to adjust $t_{release}$, hence the beginning of the release, or in other words, the reactivity of the robot hand. In addition modulating T_r meant obtaining slower or faster releases.

26 2.3.2 Experimental protocol

In this test the robot hand played the role of the passer, while the participants of the receivers, in robot to human handovers. The participants, standing in front of the experimental materials on a marked position, were instructed to reach out, grasp and collect the test-object from the robotic hand, using their own dominant arm. In particular, for each experimental trial, the object was securely fixed in the hand (by the experimenter) using a pinch grip (GF₀=6.5N). Participants were instructed to execute the task at a self-paced speed and as naturally as possible.

The protocol included 12 conditions (C-t1,..,C-T4), randomized across participants, which differed based on the reactivity (t_{release}) and speed (T_r) exhibited by the robotic hand (Table 2). Each condition included two consecutive series (S1 and S2), of 2 and 10 trials, respectively, for a total of 144 trials. After each series an evaluation questionnaire was completed (for a total of 24 questionnaires). The questionnaire after S1 aimed to assess the fluency of the handover experienced by the receiver to a semi-novel yet poorly predictable passer's behaviour (Huber et al. 2008b, 2013; Glasauer et al.

- 2010). The questionnaire after S2 instead, assessed the perceived fluency for stereotyped and predictable handovers.
- 38 The questionnaire included the three following statements:
- 39 Q1: "I am satisfied with the handover";
- 40 Q2: "The handover took place in a natural way";
- 41 Q3: "I perceived the actions of the robot to be..."

For Q1 and Q2 the participants were asked to rate the extent to which the statements did or did not apply, using a ninepoint analogue scale. On this scale, 1 meant "absolutely certain that it did not apply," 5 meant "uncertain whether it applied or not," and 9 meant "absolutely certain that it applied". Q3 had three possible answers:

4 1. "...early with respect to my action";

5 2. "...coordinated with my action";

6 3. "...delayed with respect to my action".

7 To test release behaviours characterized by different reactivity and different release or handover duration, the 12 8 conditions mixed two different values of FwT (0.34 N; 0.8N) with several values of Tr and, consequently, with several 9 values of tend. In particular, each value of Fwt was paired both with four values of tend (229, 429, 629, 829 ms; C-t1,..., C-10 t4, C-Tt1,...,C-Tt4 in Table 2) and with four values of Tr (200, 400, 600, 800 ms, C-Tt1,..., C-Tt4, CT1,..., CT4 in Table 2). 11 The tested FwT values were chosen after a pilot study and corresponded to trelease values of 29±5 ms (for FwT = 0.34 N) or 12 74 \pm 15 ms (for F_{wT} = 0.8N). The T_r values were chosen based on the GF release duration observed in healthy humans, 13 which is known to range between ~200 and 400 ms (Chan et al. 2012, 2013; Endo et al. 2012). Nonetheless we also 14 tested longer T_r.

15

CONDITION F _{wt} [N]		Handover reactivity (t _{release} [ms] mean± standard error)	Release duration T _r [ms]	Handover duration (t _{end} [ms])		
C-t1	0.8	74±15	155	229		
C-t2	0.8	74±15	355	429		
C-t3	0.8	74±15	555	629		
C-t4	0.8	74±15	755	829		
C-Tt1	0.34	29±5	200	229		
C-Tt2	0.34	29±5	400	429		
C-Tt3	0.34	29±5	600	629		
C-Tt4	0.34	29±5	800	829		
C-T1	0.8	74±15	200	274		
C-T2	0.8	74±15	400	474		
C-T3	0.8	74±15	600	674		
C-T4	0.8	74±15	800	874		

Table 2. Handover conditions

16

17 2.3.3 Data Analysis

18 Statistical analysis

The ratings on the perceived quality and timing of the handover were analysed using two 3-way repeated measures ANOVAs. With the first ANOVA (ANOVA1), performed on controllers C-t1, ..., C-Tt4, we tested the influence of $t_{release}$, t_{end} , and of the series. With the second ANOVA (ANOVA2), performed on controllers C-Tt1, ..., CT4, we tested the influence of $t_{release}$, Tr, and of the series. When the data violated the sphericity assumption, the Greenhouse-Geisser

23 correction was used to adjust the degrees of freedom of the test. Moreover, the simple main effects of t_{release} at each

24 level of T_r or t_{end} were tested applying the Bonferroni correction. Statistical significance was defined for p-value <0.05.

25 **3 Results**

26 3.1 Experiment 1

Passers successfully completed handovers initiated by the receiver using slow, medium or fast reaches, both with and
 without visual sensory input. Illustrative functions in Figure 4 show passer and receiver GF functions were consistently
 coordinated across receiver reach speeds, with passer reduction in GF starting earlier and progressing more steadily

30 with vision. Without vision, the passer's GF decrease was slower in onset, and progressed initially at a slower, then later

31 at a more rapid rate.

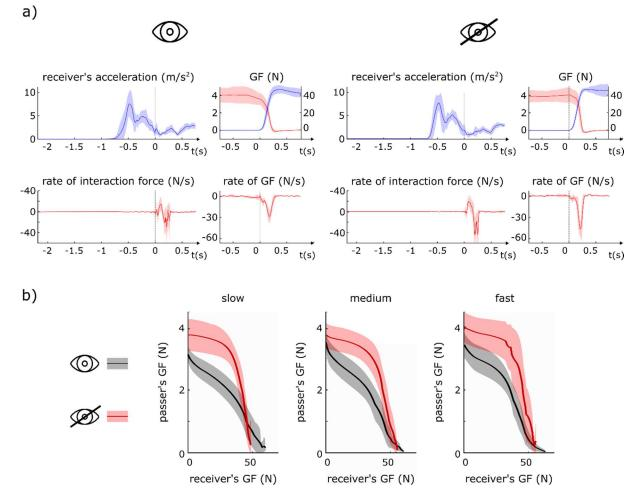


Figure 4. Representative outcomes from a single subject. (a) Representative profiles of receiver's acceleration, passer's and receiver's grip force (GF), rate of passer's GF and rate of interaction force during the fast receiver's reach, under VT and T conditions. Bold line represents the mean; shadowed area represents the standard deviation. (b) Handover coordination profiles: passer's vs. receiver's GFs. The shadowed area represents the 95% confidence interval.

The passer's reactivity ($t_{release}$) was affected by both the sensory input (repeated ANOVA, F(1,13)=61.307, p<10⁻⁵) and by the reaching out speed (repeated ANOVA, F(2,26)=5.338, p=0.011) (Figure 5a) and the interaction between the two factors was significant (repeated ANOVA,F(2,26)=3.699, p=0.039). As expected, the post-hoc tests revealed higher reactivity when vision was available (p-values<10⁻⁴). Interestingly, the t_{release} did not differ across the three reaching out speeds (p-values>0.6), exhibiting an average value of 4.6 ± 15.6 ms (mean ± sem). When participants were blindfolded the average reactivity was 108±5 ms and increased with the speed of the movement; however a significantly lower trelease was found only between the slow and fast movements (Figure 5a). The p-values of the post-hoc comparisons are listed in Table 3.





Figure 5. Effect of the visual condition and of the handover timing on the trelease (a), t_{end} (c), dGF_{max} (d) and T_t (d) and interaction
 between visual condition and group on t_{release} (b) (mean±sem).

The kinetics of the handover (dGF_{max}) was affected by the sensory input (repeated ANOVA, F(1,13)=7.985, p=0.014) and the reaching out speed (repeated ANOVA, F(2,26)=30.026; p<10⁻⁶), however there was no interaction between the two factors (Figure 5b). Although the dGF_{max} increased with speed for both the sensory input conditions, this was statistically significant in all comparisons with the exception of those between medium and fast under condition T (p=0.08) and between slow and medium under condition VT (p=0.2) (Figure 5b). Interestingly, participants released their hold on the object faster when blindfolded; this was statistically true when the receiver's reaching out movement was slow or medium (p-values<0.019) (Figure 5b).

11 As for $t_{release}$, the handover duration (t_{end}) was affected by the sensory input (repeated ANOVA, F(1,13)=10.701, p=0.006)

and the reaching out speed (repeated ANOVA, F(2,26)=87.124, $p<10^{-11}$) with no significant interaction (Figure 5c). The

13 post-hoc tests revealed that t_{end} decreased as the receiver moved faster for both the sensory input conditions (p-

values<0.004); t_{end} was statistically higher in T than in VT for medium and fast movements (Table 3) (Figure 5c).

15Table 3 .Bonferroni corrected p-values of post-hoc multiple comparisons. The (*) indicates a statistically significant comparison16(i.e. p<0.05).</td>

	POST-HOC COMPARISONS											
	VT+slow	VT+slow	VT+medium	T+slow	T+slow	T+medium	VT+slow.	VT+medium	VT+fast			
	VT+medium	VT+fast	VT +fast	T+medium	T+fast	T+fast	T+slow	T+medium	T+fast			
trelease	0.642	0.989	0.981	0.207	0.003*	0.066	0.000*	0.000*	0.000*			
dGF _{max}	0.213	0.000*	0.000*	0.012*	0.012*	0.084	0.018	0.003*	0.097			
tend	0.000*	0.000*	0.000*	0.003*	0.000*	0.000*	0.116	0.002*	0.002*			

¹⁷

Figure 6 shows illustrative scatter plots of the relations between (a) the peak interaction force rate and receiver's peak reach acceleration (across sensory conditions), (b) the passer's peak GF rate and receiver's reach acceleration and (c) the receiver's GF rate and the interaction force. Each of the three correlations is significantly greater than zero. The average correlation coefficient between the receiver's reaching out acceleration and the magnitude of the tactile/haptic input, r₀, proved significant (r₀^m=0.6549, p<0.0001) (Figure 6).

The average correlation (r_1) between the receiver's acceleration and the passer's releasing speed, under the VT condition, proved statistically significant (r_1^m =0.584, p<10⁻³), thus strengthening the outcomes of the statistics on dGF_{max}

(Figure 5b). The average correlation (r_2) between the magnitude of the collision and the passer's releasing speed, under

the T condition, proved statistically significant (r_2^m =0.444, p=0.014), again, in agreement with the previous test (Figure

27 5a).

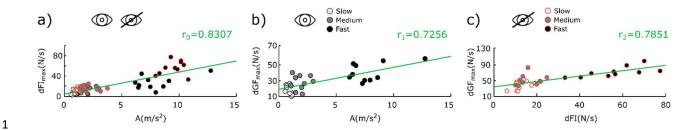


Figure 6. Representative linear correlation between dFI_{max} and A (r₀), between dGF_{max} and A (r₁) in condition VT and between dGF_{max} and dFI_{max} and dFI_{max} (r₂) in condition T for one subject.

4 3.2 Experiment 2

2

3

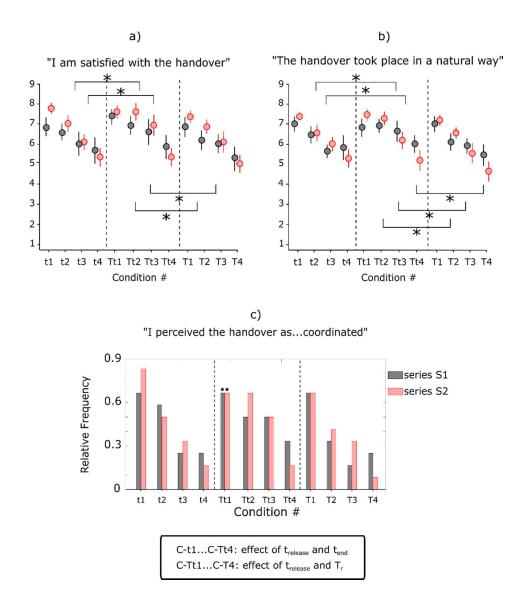
For each condition and after each series, the ratings to questions Q1 and Q2 proved similar (Figure 7). Though very short
handovers were not judged as not coordinated (or unnatural), whereas long ones were so. Ratings of satisfaction,
naturalness and perceived degree of coordination increased with: (i) more reactive release behaviours, (ii) shorter
release durations, and with (iii) shorter handover durations (Figure 7a, Figure 7b).

9 In particular the ratings of both Q1 and Q2 were statistically affected by trelease (ANOVA1, F(1,10)-values>9.82, p-10 values<0.011; ANOVA2, F(1,10)-values>12.19, p-values<0.01), tend (ANOVA1 for Q1, F(3,30)-values>4.889, p-11 values<0.01; ANOVA2 corrected for Q2, F(1.702,17.025)=13.129, p<0.001) and T_r (ANOVA2 corrected for Q1 12 F(1.74,17.4)=24.455, p<0.001; corrected for Q2, F(1.603,16.028)=15.918, p<0.001). For question Q1, when comparing 13 conditions with same handover duration (tend) but different reactivity (trelease) we found a significant preference for more 14 reactive releases in those handovers with tend equal to 429 ms and 629 ms (p-values<0.05). For the fastest (tend =229 15 ms) and the slowest (tend=829 ms) conditions it made no difference whether the handover was more or less reactive. 16 Equivalent results were found when comparing conditions with same release duration (Tr) but different trelease (Figure 17 7a). Matched results were also found for Q2 (Figure 7b).

The statistical analysis did not reveal significant main effects of the series (F(1,10)-values <2.93, p-values>0.7) on neither ratings of Q1 and Q2. However for both Q1 and Q2 a significant interaction was found between T_r and the series (ANOVA2 F(3,30)-values>3.823, p-values<0.02) and between t_{end} and series (ANOVA1 F(3,30)-values>3.155, pvalues<0.04). In fact, for faster release behaviours participants provided larger ratings after S2 than after S1; for slower controllers, ratings proved higher after S1 than S2 (Figure 7a-b).

The qualitative analysis of the answers to Q3 supported the outcomes of the statistical tests for Q1 and Q2. In particular, the number of participants who perceived the robot as "coordinated" decreased with: (i) decreased reactivity, (ii) increased release time, and (iii) increased completion time of the handover (Figure 7c). Remarkably only two participants in S1 and one participant in S2 reported that fastest condition was early with respect to their actions.

- 27
- 28
- 29



1

3

5

7

2 Figure 7. Subjective ratings of handovers with robot conditions 1 - 4 varying in duration from short (fast) to long (slow), and conditions t and T involving high tangential trigger force for onset of GF release (low reactivity) and Tt involving low trigger force 4 (high reactivity) (mean±sem) for Q1 (a), Q2 (b), and relative frequencies of ratings for Q3 (c). Answers to block B1 in black, block B2 in red. (*) indicates statistically significant comparisons (corrected p-values<0.05); star indicates the series when at least one 6 subject replied "early" to question Q3.

4. Discussion 8

9 In this work we investigated the passer's GF modulation with varying receiver's reaching out speeds and different sensory input conditions, as well as the receiver's perception of the fluency of the handover with different releasing 10 11 behaviours. In the first experiment we investigated whether the passer integrates the visual input about the receiver's 12 approaching movement to select (in advance) the release motor program, and compared the GF profiles with those of 13 a blindfolded passer.

14 Release behaviour with visual and tactile input

15 Taken together our results are compatible with the control models for manipulative tasks (Johansson and Edin 1993; Randall Flanagan et al. 2006; Johansson and Flanagan 2009; Fang et al. 2015), (Haruno et al. 2001), (Flanagan and Wing 16 17 1997). In the first experiment we observed that passers endowed with both visual and haptic/tactile input use 18 predictive/anticipatory control purely based on vision to trigger the handover (Figure 4b, Figure 5c). This outcome 19 extends Mason's and MacKenzie's study because it demonstrates that when vision is available the passer estimates and 20 synchronizes the release of the object with the time of the collision, independently of the receiver's reaching out speed

1 (Figure 5a) (Mason and MacKenzie 2005). Such a predictive behaviour shows similarities with the one observed during 2 catching tasks at different speeds, hence similar mechanisms may explain it (Lacquaniti and Maioli 1989), (Savelsbergh 3 et al. 1992). For example Savelsbergh et al. suggested that the prediction of the collision is based on the time-to-contact 4 and not on the distance-to-contact (Savelsbergh et al. 1992). The fact that the passer does not wait for the collision to 5 begin the handover, implies that online tactile/haptic input is not used by the nervous system to select and launch the 6 appropriate release motor program. Instead, such an input may be used only for monitoring the execution of the motor 7 task and, if necessary, to initiate corrective actions (Johansson and Edin 1993; Randall Flanagan et al. 2006; Johansson 8 and Flanagan 2009; Fang et al. 2015). This hypothesis is in agreement with the study of Endo et al. (Endo et al. 2012), 9 who showed that a partial corruption of the passer's tactile/haptic input does not affect the beginning of the release 10 albeit it increases the passer's uncertainty at the end of the handover. However, it remains to be clarified how passers 11 would change the way they release if they performed handovers in total absence of tactile input.

12 Our results show that in normal visual conditions a passer scales the releasing speed (dGFmax) according to the 13 acceleration of the receiver's reaching out movement (Figure 5b and Figure 6). This suggests that while the receiver 14 reaches for the object the passer, observing the receiver's movement, infers the dynamics of the upcoming handover 15 and thus selects the appropriate releasing speed. This hypothesis is in agreement with the theory of Quesque and his 16 group (Quesque and Coello 2015; Quesque et al. 2016) that one's intention can be anticipated from the observation of 17 the partner's action. In addition it is consistent with the kinematical correlations found between cooperative agents 18 (Georgiou et al. 2007) and with the hypothesis of motor resonance. The latter posits that when an individual observes 19 other people's movements, his/her brain runs an internal motor simulation, used to understand the other's people 20 intentions and to predict the future course of the observed action (Rizzolatti and Craighero 2004), (Springer et al. 2012).

21 In their work, Mason and MacKenzie studied human-to-human handovers under normal visual conditions, identifying 22 them as coordinated by demonstrating synchronized peaks of the GF rates. Here we suggested a more illustrative way 23 to describe the coordination between the agents, which is the passer's GF expressed as a function of the receiver's GF 24 (the graphs in Figure 4b). This methodology borrows from neuroscience literature, which presents similar metrics (the 25 GF vs. the load force) to assess motor coordination during grasp (Flanagan et al. 1993) and to compare e.g., healthy vs. 26 impaired participants, adults vs. children, unimpaired digits vs. anesthetized ones (Gordon et al. 2007), (Cipriani et al. 27 2014). The coordination profiles observed under visual input confirm and once again extend the finding of Mason and 28 MacKenzie, by showing that once collision has occurred the passer and the receiver modulate their GF in a synchronized 29 manner, until the end of the handover, and regardless of the receiver's reaching out speed (Figure 4b). Again, this could 30 be explained by the motor resonance hypothesis. Nonetheless, it seems that such a coordination slightly decreased for 31 the fast reaching out movement, as demonstrated by less correlated GFs (the curves in Figure 4b become less linear 32 with speed). This invites further studies in which faster handovers are tested, in order to assess whether the motor task 33 becomes less coordinated.

34 Release behaviour with only tactile input

35 When only tactile feedback was available, the passers released the object exhibiting a sensory elicited (feedback-based) 36 behaviour. The correlation found between the receiver's reaching out acceleration and the magnitude of the 37 tactile/haptic suggests that the information associated to the receiver's movement may be transferred to the passer 38 visually and/or via tactile/haptic interaction (Figure 6). However, the tactile feedback was not enough for achieving 39 coordinated movements, as clearly depicted by the coordination profiles (cf. the knees in the red curves in Figure 4b). 40 The delays observed when the passer was blindfolded, fell within the range of the latencies associated to automatically 41 initiated responses elicited by somatosensory input during grasp (Johansson and Westling 1984), (Johansson and 42 Westling 1987), (Johansson and Westling 1988a), (Johansson and Westling 1988b).

We also observed that the latency between the collision and the beginning of the release decreased with the speed of the receiver's reaching out movement (Figure 5a), and in turn with the magnitude of the collision (Figure 6). Opposite trends were observed for the grip force rate (dGF_{max}) (Figure 5b) which scaled with the magnitude of the collision (dFl_{max}) (Figure 6). Interestingly, this release behaviour shows similarities with the *impulsive catch-up response*. The latter is a rapid increase of GF that adult humans adopt to stabilize their grasp on an object, when unpredictable load force

1 perturbations occur (Cole and Abbs 1988), (Cole and Abbs 1988), (Cole and Johansson 1993). In particular, Johansson 2 and Riso (Johansson et al. 1992) showed that the latency between the start of the perturbation and the onset of the 3 catch-up response decreases with the rate of the perturbation (akin to Figure 5a), and that the peak rate of the GF is 4 proportional to the magnitude of the perturbation (akin to Figure 6). The complementarity in the outcomes may be 5 explained considering that the goal of the catch-up test (i.e., to stabilize the hold after an unexpected perturbation) is 6 opposite to the goal of the blindfolded passer (i.e., to release the hold after an unexpected perturbation). These results 7 suggest that when visual input is unavailable, the passer's neural system may involve fast feedback mechanisms akin to 8 those involved in the catch-up response, to modulate the GF. Moreover, as already hypothesised by Johansson for 9 explaining the catch-up response (Johansson et al. 1992), the GF response in the blindfolded passer may be elicited only 10 if the sensory input associated to the collision exceeds a certain threshold. Thus, when the receiver produces a more 11 intense collision, for example due to a fast reaching out movement, tactile/haptic signals overcome sooner such a 12 threshold and the passer begins the release earlier (Figure 5a).

13 Perception of a fluent handover

In the second experiment we investigated how the fluency of the handover perceived by the receiver reaching out at a self-paced speed is influenced by the reactivity, the speed of the release and the completion time of the handover. Results showed that control strategies with a lower t_{release} (i.e. a lower F_{wT} to trigger the release) were generally preferred.

17 prefetted.

The statistical analysis proved that the effect of t_{release} on the ratings was significant only when the handover was executed with the two intermediate levels of T_r and t_{end} (C-t2, C-t3, C-tT2, C-tT3, C-T2, C-T3) but not for the fastest and slowest conditions. This outcome advocates two discussion points. The first one is that the initial phase of the handover (immediately after the collision), influences the receiver's perception of fluency only when the interaction takes place at a natural pace, and this was expected since it is coherent with the reaching out speed of the participants. When a latency is present, even very small, this is perceived and cognitively processed by the receiver, and the interaction is experienced as less natural.

25 The second interesting point refers to the observed lack of sensibility to reaction time in the slowest and fastest 26 conditions. This suggests (but is just an hypothesis) that we probably found the range of perceivable differences in the 27 stimuli (with the experienced fluency being the stimulus) achievable with the present parameters. For the slowest 28 conditions, this may be due to the time scales involved: the subtle difference in reaction times (roughly 40 ms) was one 29 order of magnitude lower than the handover duration (tend > 800 ms); it is likely that for so slow handovers the brain 30 misses the saliency of slightly shorter or longer reaction times. For the fastest conditions instead, in view of the 31 outcomes of Experiment 1, we argue that better ratings could be achieved for reaction times closer to zero. Indeed as 32 observed in the first experiment, in normal conditions the reaction time is close to zero (predictive behaviour) for a wide 33 range of handover dynamics. Hence handovers may be experienced as natural only when the passer uses a predictive 34 behaviour and starts releasing the object at the time of the collision. With this in mind is was not surprising to learn that 35 the experimental conditions were experienced as too fast only in three instances during the experiment. An additional 36 reason may reside in the influence that an interaction with a robotic partner may have on the behaviour of the 37 participants. Contrary to human-human handovers, in robot to human handovers it is likely that participants took the 38 responsibility of the object stability with the result that they exploited a faster dynamics of the grasping force to mitigate 39 the risk of dropping the object (that may occur if the robotic passer releases the object too soon). Thus, the release of 40 the object occurred when the grasping force of the receiver was sufficient to stably hold the object, and fastest releases 41 were judged as satisfactory and coordinated. In any case, the need of a predictive behaviour in a robot passer poses an 42 important requirement to the designers of collaborative robots aimed to interact safely and naturally with humans. 43 Vision or other sources of artificial sensory inputs may be used for achieving such a challenging goal.

The interaction found between the release duration (T_r) and the level of confidence with the passer's behaviour (i.e. series S1 and S2) suggests a way to split the conditions between those that were deemed acceptable and those that were not. The acceptable conditions were probably those for which participants were prone to adapt and synchronize with the robot hand behaviour. Hence these conditions achieved a greater score after 10 repetitions (the second series)

- than after the very first two trials (S1). Vice -versa the unacceptable conditions were those that got a worse mark after
 the second series.
- 3 Further researches are necessary to investigate the fluency of the handover perceived by the receivers when they have
- 4 to perform also a subsequent task with the object. In particular, it would be interesting to determine the effects of such
- 5 a perception on the kinematic of the receiver not only during the handover but also during the following actions.

6 5. ACKNOWLEDGMENT

- 7 This work was funded by the European Research Council under the MYKI project (ERC-2015-StG, Grant no. 679820).
- 8 Authors would like to acknowledge Markus Rank, Carlo Peccia and Ilaria Strazzulla for their help in the second 9 experiment and all participants that participated in the study.

10 6. AUTHOR CONTRIBUTION

- M. C. designed the study, developed the hand and the test object, performed the experiments, analysed the data and
 wrote the paper. H. S. designed the experimental protocol and performed experiment 1, and wrote the paper. F. C.
 analysed the data of both experiments and wrote the paper. T. C. designed the software, the test object and wrote the
 paper. A. W. designed the study and wrote the paper. C. C. designed the study, supervised the experiments and wrote
- 15 the paper.

16 **7. REFERENCES**

- Avenanti A, Candidi M, Urgesi C (2013) Vicarious motor activation during action perception: beyond correlational
 evidence. Front Hum Neurosci 7:185. doi: 10.3389/fnhum.2013.00185
- Basili P, Huber M, Brandt T, et al (2009) Investigating human-human approach and hand-over. In: Human Centered
 Robot Systems. Cognitive Systems Monographs. Springer, Berlin, Heidelberg, Berlin, pp 151–160
- Becchio C, Sartori L, Bulgheroni M, Castiello U (2008a) Both your intention and mine are reflected in the kinematics of
 my reach-to-grasp movement. Cognition 106:894–912. doi: 10.1016/j.cognition.2007.05.004
- Becchio C, Sartori L, Bulgheroni M, Castiello U (2008b) The case of Dr. Jekyll and Mr. Hyde: A kinematic study on social
 intention. Conscious Cogn 17:557–564. doi: 10.1016/j.concog.2007.03.003
- Cakmak M, Srinivasa SS, Min Kyung Lee, et al (2011) Human preferences for robot-human hand-over configurations. In:
 2011 IEEE/RSJ International Conference on Intelligent Robots and Systems. IEEE, pp 1986–1993
- 27 Castiello U (2005) The neuroscience of grasping. Nat Rev Neurosci 6:726–736. doi: 10.1038/nrn1744
- Chan WP, Parker CA, Van der Loos HM, Croft EA (2013) A human-inspired object handover controller. Int J Rob Res
 32:971–983. doi: 10.1177/0278364913488806
- Chan WP, Parker CAC, Van der Loos HFM, Croft EA (2012) Grip forces and load forces in handovers: implications for
 designing human-robot handover controllers. In: Proceedings of the seventh annual ACM/IEEE international
 conference on Human-Robot Interaction HRI '12. ACM Press, New York, New York, USA, pp 9–16
- Cipriani C, Segil JL, Clemente F, et al (2014) Humans can integrate feedback of discrete events in their sensorimotor
 control of a robotic hand. Exp Brain Res 232:3421–3429. doi: 10.1007/s00221-014-4024-8
- Cole K, Johansson R (1993) Friction at the digit-object interface scales the sensorimotor transformation for grip
 responses to pulling loads. Exp Brain Res 95:523–532. doi: 10.1007/BF00227146
- Cole KJ, Abbs JH (1988) Grip force adjustments evoked by load force perturbations of a grasped object. J Neurophysiol
 60:1513–1522

- Cutkosky MR, Hyde JM (1993) Manipulation control with dynamic tactile sensing. In: Sixth International Symposium on
 Robotics Research
- Endo S, Pegman G, Burgin M, et al (2012) Haptics in between-person object transfer. In: Lecture Notes in Computer
 Science (including subseries Lecture Notes in Artificial Intelligence and Lecture Notes in Bioinformatics). Springer,
 Berlin, Heidelberg, pp 103–111
- Fang Y, Nakashima R, Matsumiya K, et al (2015) Eye-head coordination for visual cognitive processing. PLoS One
 10:e0121035. doi: 10.1371/journal.pone.0121035
- Flanagan JR, Tresilian J, Wing AM (1993) Coupling of grip force and load force during arm movements with grasped
 objects. Neurosci Lett 152:53–56
- Flanagan JR, Wing AM (1997) The role of internal models in motion planning and control: evidence from grip force
 adjustments during movements of hand-held loads. J Neurosci 17:1519–1528. doi: 10.1007/s00221-008-1691-3
- Georgiou I, Becchio C, Glover S, Castiello U (2007) Different action patterns for cooperative and competitive behaviour.
 Cognition 102:415–433. doi: 10.1016/j.cognition.2006.01.008
- Glasauer S, Huber M, Basili P, et al (2010) Interacting in time and space: investigating human-human and human-robot
 joint action. In: Proceedings IEEE International Workshop on Robot and Human Interactive Communication. pp
 252–257
- Gordon AM, Charles J, Duff S V (2007) Fingertip forces during object manipulation in children with hemiplegic cerebral
 palsy. II: Bilateral coordination. Dev Med Child Neurol 41:176–185. doi: 10.1111/j.1469-8749.1999.tb00577.x
- Haruno M, Wolpert DM, Kawato M (2001) Mosaic model for sensorimotor learning and control. Neural Comput
 13:2201–2220. doi: 10.1162/089976601750541778
- Hogan N, Bizzi E, Mussa-Ivaldi FA, Flash T (1987) Controlling multijoint motor behavior. Exerc Sport Sci Rev 15:153–90
- Huber M, Kupferberg A, Lenz C, et al (2013) Spatiotemporal movement planning and rapid adaptation for manual
 interaction. PLoS One 8:e64982. doi: 10.1371/journal.pone.0064982
- Huber M, Lenz C, Rickert M, et al (2008a) Human preferences in industrial human-robot interactions. In: Proceedings of
 the International Workshop on Cognition for Technical Systems. pp 1–6
- Huber M, Rickert M, Knoll A, et al (2008b) Human-robot interaction in handing-over tasks. In: Proceedings of the 17th
 IEEE International Symposium on Robot and Human Interactive Communication, RO-MAN. pp 107–112
- Jeannerod M, Arbib M (2003) Action monitoring and forward control of movements. In: The Handbook of Brain Theory
 and Neural Networks. pp 83–85
- Johansson RS, Edin BB (1993) Predictive feed-forward sensory control during grasping and manipulation in man. Biomed
 Res 14:95–106
- Johansson RS, Flanagan JR (2009) Coding and use of tactile signals from the fingertips in object manipulation tasks. Nat
 Rev Neurosci 10:345–359. doi: 10.1038/nrn2621
- Johansson RS, Häger C, Riso R (1992) Somatosensory control of precision grip during unpredictable pulling loads. Exp
 Brain Res 89:192–203. doi: 10.1007/BF00229016
- Johansson RS, Westling G (1984) Roles of glabrous skin receptors and sensorimotor memory in automatic control of precision grip when lifting rougher or more slippery objects. Exp Brain Res 56:550–564. doi: 10.1007/BF00237997
- Johansson RS, Westling G (1987) Signals in tactile afferents from the fingers eliciting adaptive motor responses during
 precision grip. Exp Brain Res 66:141–154. doi: 10.1007/BF00236210
- Johansson RS, Westling G (1988a) Coordinated isometric muscle commands adequately and erroneously programmed
 for the weight during lifting task with precision grip. Exp Brain Res 71:59–71. doi: 10.1007/BF00247522
- 42 Johansson RS, Westling G (1988b) Programmed and triggered actions to rapid load changes during precision grip. Exp

- 1 brain Res 71:72–86
- Kawai S, Mackenzie CL, Ivens CJ, Yamamoto T (2001) Worst-Case Prediction Strategy in Force Programming When Visual
 Information is Obstructed. Percept Mot Skills 92:1099–1108. doi: 10.2466/pms.2001.92.3c.1099
- 4 Kawato M, Wolpert D (1998) Internal models for motor control. Novartis Found Symp 218:291-304; discussion 304–7
- Lacquaniti F, Maioli C (1989) The Role of Preparation in Tuning Anticipatory and Reflex Responses During Catching. J
 Neurosci 9:134–48
- 7 MacKenzie CL, Iberall T (1994) The Grasping Hand. Elsevier, Amsterdam
- Mason AH, MacKenzie CL (2005) Grip forces when passing an object to a partner. Exp Brain Res 163:173–187. doi:
 10.1007/s00221-004-2157-x
- Moon Aj, Troniak DM, Gleeson B, et al (2014) Meet me where I'm gazing. In: Proceedings of the 2014 ACM/IEEE
 international conference on Human-robot interaction HRI '14. ACM Press, New York, New York, USA, pp 334–
 341
- Pan MKXJ, Croft EA, Niemeyer G (2018a) Evaluating social perception of human-to-robot handovers using the robot
 Social attributes scale (RoSAS). In: Proceedings of the 2018 ACM/IEEE International Conference on Human-Robot
 Interaction HRI '18. ACM Press, New York, New York, USA, pp 443–451
- Pan MKXJ, Croft EA, Niemeyer G (2018b) Exploration of geometry and forces occurring within human-to-robot
 handovers. In: IEEE Haptics Symposium. pp 327–333
- Parastegari S, Abbasi B, Noohi E, Zefran M (2017) Modeling human reaching phase in human-human object handover
 with application in robot-human handover. In: 2017 IEEE/RSJ International Conference on Intelligent Robots and
 Systems (IROS). IEEE, pp 3597–3602
- Parastegari S, Noohi E, Abbasi B, Zefran M (2016) A fail-safe object handover controller. In: 2016 IEEE International
 Conference on Robotics and Automation (ICRA). IEEE, pp 2003–2008
- Parastegari S, Noohi E, Abbasi B, Zefran M (2018) Failure recovery in robot–human object handover. IEEE Trans Robot
 34:660–673. doi: 10.1109/TRO.2018.2819198
- Prada M, Remazeilles A, Koene A, Endo S (2013) Dynamic Movement Primitives for Human-Robot interaction:
 Comparison with human behavioral observation. In: 2013 IEEE/RSJ International Conference on Intelligent Robots
 and Systems. IEEE, pp 1168–1175
- Quesque F, Coello Y (2015) Perceiving what you intend to do from what you do: evidence for embodiment in social
 interactions. Socioaffective Neurosci Psychol 5:28602. doi: 10.3402/snp.v5.28602
- Quesque F, Delevoye-Turrell Y, Coello Y (2016) Facilitation effect of observed motor deviants in a cooperative motor
 task: Evidence for direct perception of social intention in action. Q J Exp Psychol 69:1451–1463. doi:
 10.1080/17470218.2015.1083596
- Randall Flanagan J, Bowman MC, Johansson RS, Randall J (2006) Control strategies in object manipulation tasks. Curr
 Opin Neurobiol 16:650–659. doi: 10.1016/j.conb.2006.10.005
- Rizzolatti G, Craighero L (2004) The Mirror-Neuron system. Annu Rev Neurosci 27:169–192. doi:
 10.1146/annurev.neuro.27.070203.144230
- Savelsbergh GJP, Whiting HTA, Burden AM, Bartlett RM (1992) The role of predictive visual temporal information in the
 coordination of muscle activity in catching. Exp Brain Res 89:223–228. doi: 10.1007/BF00229019
- Sciutti A, Sandini G (2017) Interacting with robots to investigate the bases of social interaction. IEEE Trans Neural Syst
 Rehabil Eng 25:2295–2304. doi: 10.1109/TNSRE.2017.2753879
- Springer A, de C. Hamilton AF, Cross ES (2012) Simulating and predicting others' actions. Psychol Res 76:383–387. doi:
 10.1007/s00426-012-0443-y

- Strabala K, Lee MK, Dragan A, et al (2012) Learning the communication of intent prior to physical collaboration. In:
 Proceedings IEEE International Workshop on Robot and Human Interactive Communication. pp 968–973
- Strabala K, Lee MK, Dragan Anca, et al (2013) Towards seamless human-robot handovers. J Human-Robot Interact
 2:112–132
- Turrell YN, Li F-X, Wing AM (1999) Grip force dynamics in the approach to a collision. Exp Brain Res 128:86–91. doi:
 10.1007/s002210050822
- 7